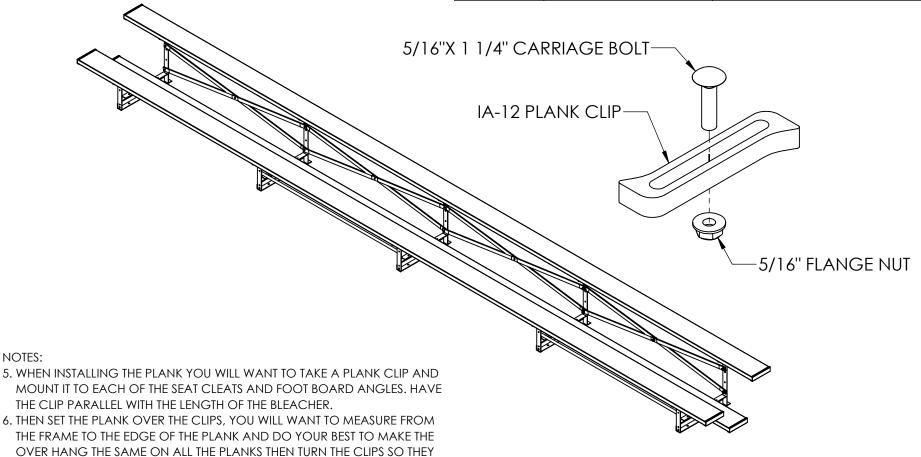
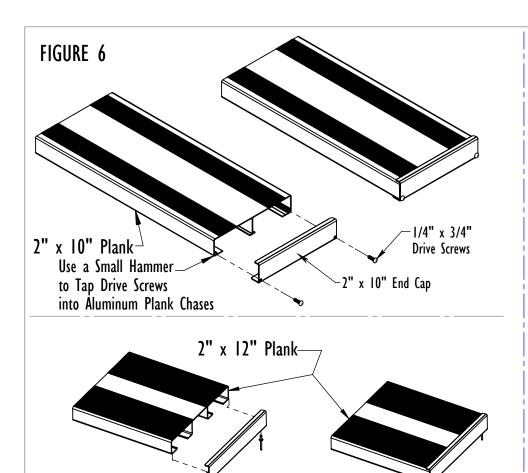


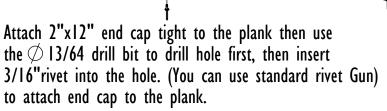
QTY. 5 8
<u> </u>
8
1
2
3
6
1
2
9
9

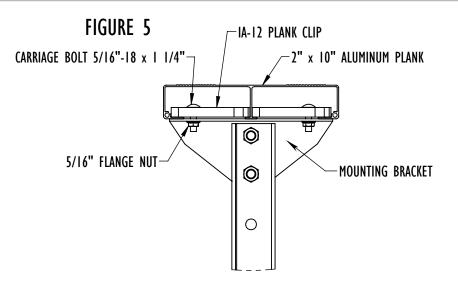


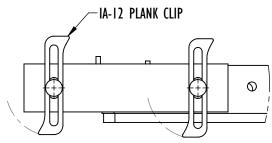
GO INSIDE THE CHANNEL AND TIGHTEN THEM DOWN AS YOU GO.

SHEET SIZE SCALE REV GENERAL NOTES Kay Park Rec. 1:35 CONFIDENTIAL DRAWING. DRAWN BY JNB 9/25/2017 DESC: INFORMATION IS NOT TO BE COPIED OR DISCLOSED TO OTHERS WITHOUT APPROVED MATL: CONSENT OF KAY INDUSTRIES. SPECIFICATIONS SUBJECT TO CHANGE AST SAVED johnb 9/25/2017 **PART NO: BLA2A27** WITHOUT NOTICE. 9/25/2017 2:31:49 PM PATH TO PART OR ASSM - BLA2A27 S:\CADDRWG\$\\$olidworks\Bleachers\BLA\BLA Assemblies\Bleachiersr\dtriam\\Default SHEET 3 OF 3









IT IS ESSENTIAL THAT THE PLANK CLIPS BE PLACED IN THIS ORIENTATION, OTHERWISE WHEN YOU TIGHTEN THE NUT THE CLIP WILL TURN AWAY FROM THE PLANK

CONFIDENTIAL DRAWING AND INFORMATION IS NOT TO BE COPIED OR DISCLOSED TO OTHERS WITHOUT THE CONSENT OF KAY PARK. SPECIFICATIONS ARE SUBJECT TO CHANGE WITHOUT NOTICE.

GENERAL NOTES:	UNLESS OTHERWISE SPECIFIED:		NAME	DATE	Kay Park Rec
	DIMENSIONS ARE IN INCHES TOLERANCES: FRACTIONAL± 1/32 BEND ± 1/2° THREE PLACE DECIMAL ± .005	DRAWN	DAT	4/9/2012	TITLE:
		CHECKED			
		ENG APPR.			DESC.
	DO NOT SCALE DRAWING	MFG APPR.			
	MATERIAL	LAST SAVED		DESC.	S:\CADDRWG\$\Solidworks\Bleachers\Assembly Instruction Drawings\
		COMMENTS:			SIZE PART NO. WT. REV  FIGURE 5 and FIGURE 6
	Sheet 1 of 1				DATE